

CEREC Users Never stop being prime with CEREC

my.cerec.com

THE DENTAL SOLUTIONS COMPANY™



2009

2013

2016








2013

2010





2016

CEREC SpeedFire

CEREC SW 5.0

2020

2019

1994

2016



2018





CEREC SW 4.6

2019





CEREC SW 5.1







2011

2013

2017

2019

2020





Print Print



Shade Detection



2019



and CEREC Omnicam AC



With 35 years of continuous optimization and tremendous progress, CEREC[®] has always been synonymous for innovation, modernity, and sustainability in dentistry. We are very proud to have you as part of our enthusiastic community of CEREC users. You are the ones who helped us to advance thanks to your feedback and ideas. It is always our ambition to make the good even better. The latest generation of our CEREC system sets new standards and takes your and your patients experience to a new level of excellence. With our best-in-class milling unit and a highly automated, intuitive software to go with the CEREC Primescan[™], there has never been a better time to future-proof your practice with CEREC. With the CEREC Primemill®, we keep creating real added value for both the CEREC newcomer and our passionate CEREC users, giving you the options, you need to treat multiple indications with the confidence that comes from outstanding results. Let us show you the decisive advantages of the all-new CEREC and explain how you can benefit from upgrading individual components of your system.

2015





A unique solution designed for superior digital dentistry

The all-new CEREC system comprises world-class components that interact perfectly and ensure seamless workflows. CEREC Primescan quickly delivers highly accurate scan data to the CEREC Software 5, supporting you with patient-specific proposals based on the patented biojaw algorithm. The powerhouse of the system is the CEREC Primemill. With this state-of-the-art milling unit, digital chairside dentistry is faster, easier and more reliable than ever before. Zirconia restorations can also be sintered and glazed in the CEREC SpeedFire® furnace directly in your practice. It comes with a pre-heating function and modern design features in black and white. Upgrade to the all-new CEREC and benefit from: improved usability, optimized speed, enhanced clinical safety and high cost effectiveness.

The all-new CEREC. Now is the time.







CEREC Primescan with CEREC SW 5

CEREC SpeedFire

CEREC Primemill



CEREC Primescan

Enjoy the scan

The best way to scan is with CEREC Primescan: It delivers optimum results that please patients and clinicians alike. CEREC Primescan impresses with its outstanding performance, is easy to use, features ultra high precision sensors, and creates 3D models in photo-realistic and unsurpassed resolution that is immediately obvious.

The foundation

Patented measurement principle

captures and processes more data in less time, delivers outstanding scan speed and accuracy.

Dynamic depth scanning technology enables perfect sharpness, even in up to 20mm depth.



Accuracy. Usability. Speed.

Primescan's precision and accuracy have been proven in several studies. For more detail, please refer to website dentsplysirona.com/primescan.

The components

Dynamic Depth Scan

allows imaging like never before, creating more than 100 million contrast values per second, which result in more than 1 million 3D points per second.

High-precision Smart Pixel Sensor

consolidates more than 50.000 images per second, producing photorealistic and highly accurate data, enabling fast and easy scanning of all dental surfaces e.g. metal crowns or similar.

Intelligent Processing

ensures the optimal collaboration with the software by transmitting exactly the data needed to proceed. The results: faster calculation and fewer scan interruptions.



Large field of view

Visualize larger areas with fewer scan steps and higher data density.

Motion Sense

The scanner is switched on automatically when removed from its cradle. Scanning can start less than 1 second after automatic activation.

Active Heating

Continuous self-heating for fog-free scanning. The scanner is always ready to go.

CEREC Primescan AC

Medical device approved to be used in patient vicinity

Touch screen with anti-reflective surface

enables natural and intuitive SW operation.

Kinematics for flexibility

The large screen can be moved in all directions for perfect ergonomics as well as comfortable patient communication.

Power cable holder (on the back)

Active window heater

Smooth surface, very few gaps make it easy to clean and disinfect.

Extensive battery life

The battery buffer allows for full mobility between treatment rooms and enables over 60 minutes of scanning without external power source.

Approved medical device

In contrast to a regular laptop, Primescan AC and Omnicam AC may be placed right next to the patient.

Software Generation 5

Connect SW, CEREC SW and OraCheck

Using artificial intelligence, CEREC Software 5 supports restoration design better than ever before. Thanks to its high level of automation, it reduces the required input to a minimum. This saves time and lets you move to production faster. You will benefit from the simple, clearly structured and visually appealing user interface that is operated via touchscreen or touch pad.



The benefits of the Software Generation 5 at a glance

CEREC SW 5.1

- Improved scan accuracy with Omnicam* (Study Ender et al., 2019)
- Artificial intelligence*
- Improved calculation time*
- Automatic artifact removal*
- Fast 5-clicks-concept
- STL Export inside



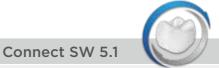
reddot design award winner 2019

dentsplysirona.com/cerecsoftware

• Guided scan in Connect SW 5.1

- scans with Omnicam • Aligner
- SureSmile connectivity
- Splints
- Individual impression tray

- Work with the CEREC and Connect Software Generation 5, with an even more user friendly and intelligent software.
- CEREC SW 5.1 enables users of CEREC AC with Omnicam[®] to upgrade to the more powerful software.
- Make the best of your intraoral scanner and start to monitor intraoral changes with OraCheck® 5. Make it a standard procedure in your dental office, monitoring the individual patient situation




- for even more accurate full-arch-



• Visualization of volumetric changes in the soft tissue, hard tissue and position of the teeth over time

* Also implemented in the Connect Software 5.1.





Prime design: The milling unit is outfitted with the same high-gloss white housing and black trim to match the Acquisition Center perfectly.

CEREC Primemill

A prime chairside experience

CEREC takes another big step forward with the introduction of CEREC Primemill empowering dentists to provide and experience superior digital chairside dentistry.





Powerful Touch Interface

operation easy.

The 7" touch interface is highly

intuitive and user-friendly, making

The unique parallel milling maximizes speed, delivering an excellent Zirconia crown in around 5 minutes.



Block Scanner The block scanner quickly scans compatible data matrix codes on blocks, speeding up the workflow.



RFID Reader

Type and status of tools is recorded, ensuring failsafe workflows and increased productivity.



Super Fast Mode for Zirconia Crowns



Electronics and Mechanical Components

Improved high edge-stability of the margins and very accurate material removal for smoothest surfaces.



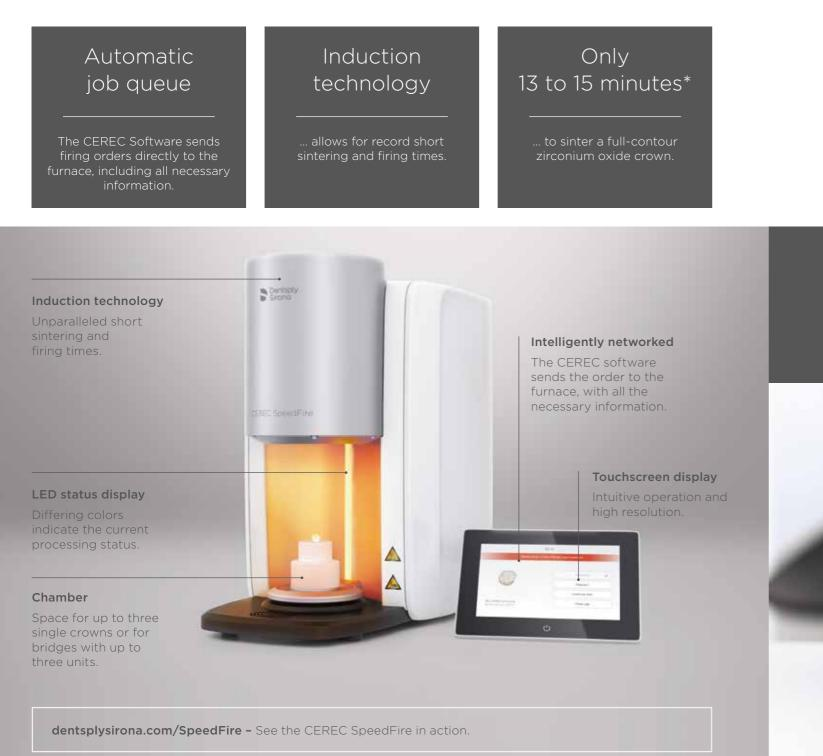
0.5 mm Tool

Extra fine bur for producing highly detailed fissures as well as inter-dental areas on bridges.

CEREC SpeedFire



CEREC SpeedFire is the smallest and fastest sintering furnace available; it typically sinters a crown within 13 to 15 minutes*. This means you can take advantage of the benefits of full-contour zirconium oxide during chairside treatments. The CEREC SpeedFire comes with a modern design in black and white and pre-heating function.



Playing it safe with Hub

Streamlined workflows and complete data security for your practice

If you plan to run more than one acquisition unit, Hub is ideal for you: Hub keeps data available across all devices so there is no need to recreate patient data or transfer cases from one device to another.

When it comes to case storage, redundant backup copies provide protection against data loss. Hub data storage and transmission are encrypted so securely that even our technicians cannot access your data without you. Hub has no vulnerabilities to make it susceptible to theft or misuse, ensuring that your patients' personal privacy remains protected.

dentsplysirona.com/hub

• Plug & Play installation

• Consistent data throughout

• Secure local backup

your practice



CAD/CAM material

Solutions for optimized workflows

CEREC ensures the economical, precise production of clinically proper and highly esthetic prosthetics for your practice. CEREC also offers validated processes for a wide variety of materials and indications. Besides our certified material partners, Dentsply Sirona offers a wide range of its own materials for CAD/CAM restorations. These materials enable better, safer and faster dental treatment. Each component of the CEREC process was developed to complement, strengthen and improve the processing qualities of the entire system. This optimizes your workflows, saves time, and makes the results more uniform and predictable.

CEREC Tessera



CEREC Tessera blocks are the most recent innovation for CEREC, designed to increase workflow efficiency and produce beautiful results for your patients. CEREC Tessera blocks have an advanced crystal matrix structure, lithium disilicate + virgilite, for greater strength and faster firing: It fires in 4.5 minutes in the CEREC SpeedFire, providing >700 MPa flexural strength with a 1.0 mm prep design.

CEREC Zirconia



The high strength of CEREC Zirconia benefits both dentist and patient. Restorative treatment is even possible in areas with limited space. Preparations preserve tooth substance and can be cemented conventionally when fitted.



Developed to make a difference at each step in the restorative process, Celtra Duo (ZLS) Blocks, Prime&Bond Universal Dental Adhesive* and Calibra Ceram Adhesive Resin Cement when used as a system, result in a remarkably strong and long-lasting bond you can rely on with easy excess cement cleanup.



Designed to perform better together, Calibra Universal Self-Adhesive Resin Cement is simple and easy to use with CEREC Zirconia restorations. There is no need to prepare enamel or dentin with an etchant or bonding agent – simply apply Calibra Universal cement to the restoration and it is ready to seat. It also has easy gel phase cleanup.

Material overview (CEREC SW 5.1)

The following overview shows which materials you can process with a CEREC milling unit. Please note that for the materials marked with an asterisk, not all block sizes available on the market can be processed in the respective machine.

Manufacturer	Material description	CEREC MC	C X	CEREC Pr	CEREC SpeedFire		
		Grinding	Milling	Grinding	Milling		
Dentsply Sirona	CEREC Blocs C	Х	-	×*	-	Х	
	CEREC Blocs C PC	Х	-	×*	-	Х	
	CEREC Guide Blocs medi	-	Х	-	X*	-	
	CEREC Zirconia	Х	Х	-	Х	Х	
	CEREC Zirconia meso	х	Х	-	Х	Х	
	CEREC Tessera	Х	-	Х	-	Х	
	inCoris TZI C	×**	X**	-	×***	Х	
	inCoris ZI meso	Х	×	-	Х	Х	
	Celtra Duo	Х	-	Х	-	Х	
VITA	VITA CAD-Temp IS	Х	×	-	Х	-	
	VITA CAD-Temp monoColor	X**	X**	-	Х	-	
	VITA CAD-Temp multiColor	X	×	-	Х	-	
	VITA ENAMIC	Х	-	Х	-	-	
	VITA ENAMIC IS	Х	-	Х	-	-	
	VITA ENAMIC multiColor	Х	-	×	-	-	
	VITA SUPRINITY PC	Х	-	Х	-	Х	
	VITABLOCS Mark II	Х	-	X*	-	Х	
	VITABLOCS TriLuxe forte	Х	-	×*	-	Х	
	VITABLOCS TriLuxe	Х	-	×*	-	Х	
	VITABLOCS RealLife	Х	-	X****	-	Х	
	VITA YZ HT	Х	Х	×	Х	Х	
lvoclar Vivadent	IPS Empress CAD	Х	-	×*	-	-	
	IPS Empress CAD Multi	Х	-	×*	-	-	
	IPS e.max CAD Sizes 12, 14, 16	Х	-	Х	-	Х	
	IPS e.max CAD Sizes 32 and 40	Х	-	×*	-	Х	
	IPS e.max CAD abutment	Х	-	×	-	Х	
	IPS e.max ZirCAD LT	×**	X**	-	Х	Х	
	IPS e.max ZirCAD MT Multi	×**	X**	-	Х	Х	
	Telio CAD	×**	X**	-	Х	-	
	Telio CAD abutment	Х	×	-	Х	-	
	Tetric CAD	Х	-	X	-	-	
Merz	artBloc Temp	×	×	-	Х	-	
SHOFU	BLOCK HC	Х	-	Х	-	-	
	BLOCK HC (2L)	Х	-	×*	-	-	
	BLOCK HC HARD	Х	-	X*	-	-	
	BLOCK HC SUPERHARD	Х	-	×*	-	-	
	ZR Lucent	-	×	-	Х	Х	
3M	Lava Ultimate	Х	-	Х	-	-	
	Chairside Zirconia	-	×	-	Х	Х	
COLTENE	BRILLIANT Crios	Х	-	×	-	-	
GC	CERASMART - CERASMART 270	Х	-	×	-	-	
	CERASMART 300*****	Х	-	Χ*	-	-	
	CERASMART Layer****	Х	-	×	-	-	
	Initial LRF	Х	-	X*	-	-	
	Initial LiSi Block	Х	-	X*	-	Х	
KURARAY	Katana Zr STML	Х	Х	-	Х	Х	
NORITAKE	KATANA Avencia LT Block	Х	_	х			

* Available in Q1 2021; ** Now block sizes up to 55 mm with small 6 mm holder (from software 5.1.3); *** Size maxi M requires LOT numbers 3314000217 or higher; **** Available in Q2 2021; ***** For Japan only

Innovation never stops







CEREC Primescan

CEREC Omnicam





CEREC Primescan AC



CEREC SW 5.1



inLab SW



CEREC Primemill





CEREC SpeedFire

			Tem	Lith	Zirc	Mar	Indi:	Po A	Mult	Bio	Opt	Auto	2-C	Ont	CER CER	U U U U	Virt	Indi
Scanner	Software	Milling unit																
CEREC AC Bluecam	CEREC SW 4.5	CEREC MC X	Х	х	х	x	< X	- 1	Х	Х	-	-			Х	-	Х	-
CEREC AC Bluecam	CEREC SW 4.5 Premium	CEREC MC XL PP	х	х	х	x	< X	- 1	Х	х	-	-			Х	-	х	-
CEREC Omnicam AC 1.0	CEREC SW 4.6	CEREC MC X	Х	х	х	x	< X	x	Х	Х	-	Х	× -		Х	х	-	-
CEREC Omnicam AC 1.0	CEREC SW 4.6	CEREC MC XL PP	х	х	х	x	< X	x	Х	х	-	х	× -		Х	х	-	-
CEREC Omnicam AC 1.0	CEREC SW 4.6 + inLab 19	CEREC MC XL PP	Х	х	х	x	< X	x	Х	Х	-	Х			Х	х	Х	х
CEREC Omnicam AC 2.0	CEREC SW 5.1 with Pro Module	CEREC Primemill	х	х	х	x	< X	x	Х	х	х	х	- >	< X	x	х	х	х
CEREC Omnicam AC 2.0	CEREC SW 5.1 with Pro Module + inLab 21*	CEREC Primemill	Х	х	х	x	< X	x	Х	Х	х	Х	- >	< X	x	х	Х	х
CEREC Primescan	CEREC SW 5.1 with Pro Module	CEREC MC X	х	х	х	x	< X	x	Х	х	х	х	× -		X	х	-	-
CEREC Primescan	CEREC SW 5.1 with Pro Module + inLab 21*	CEREC Primemill	Х	Х	х	x	(X	x	х	х	Х	Х	- >	< x	x	х	х	х

* Available by Q1 2021.

x included

- not included

O Depending on configuration

Depending on serial number
 For use with CEREC Ortho SW

Fast and easy treatments

ີລົ

More

treatment

options in one visit

More information

on page 18

n disilicate bridge up to tooth 5 a bridge up to tooth 7

ary bridges

ceramic abutr -free and in colo

teeth esthetics

d bridg

Excel

More informat

More information on page 19

d Biojaw Algorithm thanks

estorations

margin detection

atic

Restoration ast mode for

on page 20/21

onia

fast grindi

uide

ion			al			ti I Mo		ion orac arat	e ent s in ctic cory	e /	Expanded treatment range					
Shade analysis	Extra-fine grinding	Extra-fine milling with 0.5mm tool	Double buccal bite	Shiny materials scanning	Edentulous scanning	Crown copings	Crown/bridge framework	Anatomical connector	Advanced milling options	Telescope	Dry milling	Open scan export	Aligners	Connect Case Center	Full arch scan	Atlantis communication
-	-	-	-	-	-	-	-	-	-	-	•	-	-	х	-	-
-	0	-	-	-	-	х	х	х	-	х	•	-	-	х	-	-
٠	-	-	х	-	-	-	-	х	-	-	٠	х	•	х	-	х
•	0	-	Х	-	-	-	-	Х	-	-	•	Х	•	Х	-	Х
•	0	-	Х	-	-	Х	Х	Х	Х	Х	•	Х	•	Х	-	Х
Х	0	Х	Х	-	-	-	-	Х	Х	-	Х	Х		Х	Х	Х
x	0	Х	Х	-	-	Х	Х	Х	Х	Х	X	X	-	X	X	X
X	-	-	X	X	X	-	-	X	-	-	X	X	2	X	X	X
Х	0	Х	Х	Х	Х	Х	Х	Х	Х	Х	Х	Х		Х	Х	Х

Extensive treatment options in one visit



The basic CEREC concept of restoring teeth in a single visit has been improved and made even more efficient over the years. Today you can treat an incredible variety of indications in one appointment with CEREC. Whether fixed bridges, customized implant prosthetics, or esthetic anterior restorations - with CEREC, there are now hardly any limits to restorative dentistry. Thanks to a huge variety of materials, you can treat every tooth with esthetic, durable restorations, giving you unparalleled freedom of treatment options.



Chairside zirconia restorations

Due to its unique workflow, CEREC enables you to produce and seat zirconia crowns and bridges in a single visit. This is made possible by the super fast dry milling mode in combination with the CEREC SpeedFire's extremely fast sintering and glazing times.





Bridge restorations

With CEREC, in addition to temporary bridges and Maryland bridges, it is possible to make lithium disilicate bridges up to the premolars and full-contour zirconia bridges, e.g., CEREC Zirconia, in one visit.

Fast and easy treatments

The predominant feature of the latest CEREC generation is the incredible speed and simplicity of every step of the process, ensured by various functions. The perfect interaction of hardware and software leads to an impressively easy and fast workflow.



Superior scan performance

Primescan's unique technology allows for easy capturing and guicker processing of more data in higher resolution. Full arch scans are possible in less than 1 minute.



Scans shiny metals surface

Primescan allows smooth scanning, even on highly reflective materials



Prosthetic-oriented implantology

Produce customized ceramic abutments in a single visit with CEREC and benefit from the fastest in-house surgical guide production at very low cost.




Anterior esthetics

With diverse functions such as Smile Design and innovative materials such as CEREC Tessera, you can easily produce natural-looking, esthetic anterior restorations.



Optimized Biojaw thanks to artificial intelligence

Through the further development of the Biojaw Algorithm, you get a distinctly improved initial proposal with regard to function and esthetics.



Super Fast mode for zirconia crowns

The unique parallel milling maximizes speed advantage for shorter workflows, delivering an excellent Zirconia crown in around 5 minutes.





5-Click Concept

The 5-click concept enables a fast process thanks to a high degree of automation. For dentists, this saves time while allowing for even more comfortable handling.



Optimized fast grinding process

Improved fast grinding mode for high quality glass ceramics restorations in less time.

Excellent clinical results

Over 35 years of experience and innovations for both industry and users have made CEREC a well-designed, highly modern system. Greatest precision, custom-to-anatomy restorations, and other support functions ensure that you can guarantee your patients the best clinical outcome with CEREC.



Extra-fine grinding

The extra-fine grinding option is available with fourmotor milling units and produces restorations with deeper fissures and smoother surfaces. The results are highly esthetic, functional and even more naturallooking.



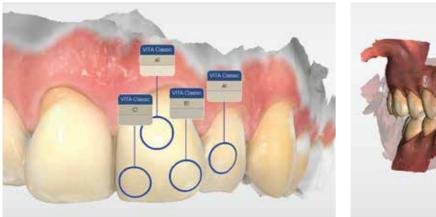
Extra fina milling with 0.5 mm tool

Extra fine bur in the CEREC Primemill for highly detailed fissures as well as inter-dental areas on bridges.



CEREC Guide

Implants can be inserted reliably and easily, allowing minimally invasive treatment. Use CEREC Guide 3 for all Dentsply Sirona implant systems, which ensures the highest degree of clinical safety, or CEREC Guide 2 for implants by other manufacturers.



Shade analysis

Shade analysis allows you to analyze the color of any tooth based on the scan. This gives you objective support and more certainty when selecting the right restoration color.



Full arch scan and Double Buccal Bite


With Primescan, the full arch scan provides reproducible precision, regardless who is taking the scan. Scan the bite from both sides for accurate contacts.



Highly accurate scan data

Highly accurate scan data for both CEREC Primescan and CEREC Omnicam with CEREC SW 5.1 (Study Ender et al., 2019).





Dentsply Sirona Implants

Backed by expertise, world-renowned science and decades of experience, the three premium implant systems Ankylos, Astra Tech and Xive, all provide lifelong function and esthetics. They are manufactured with extreme precision to ensure a consistent and pristine quality, and come with a lifetime warranty on the titanium clinical components.



Virtual articulator

With the articulator function, you determine both the static and the dynamic contact surfaces and achieve correct functional occlusion, which leads to a better initial proposal, thus avoiding adjustment.

Advanced possibilities in the practice lab



The CEREC Primemill milling unit and inLab SW offer a wider range of indications for larger and more complex cases that can go beyond the chairside range.


Lab indications										
Restorations				Implant prosthet	ics	Removable dentures				
Frame- work	Coping	Mulitlayer	Bridge >40mm	Bridge framework	Abutment bridge	Telescope	Bar	Attachment		
1	1	1	1	\checkmark	1	 Image: A second s	1	1		

To give CEREC customers easier access to the optimized lab solutions, cases can be easily transferred from CEREC SW 5.1 to inLab SW.*



* Available for CEREC Primemill from Q1 2021.

Expanded treatment range





1 Atlantis Communication

Access to world-class manufacturing technology for all your implant cases. Rely on secure, validated workflows in guided implantology for more patient comfort and best results.

2 SureSmile

With SureSmile, you can expand your treatment range with orthodontic procedures, e.g. clear aligner treatment. The SureSmile Digital Lab has over 20 years of experience with the digital treatment of complex orthodontic cases and, thanks to its seamless workflow, getting started is easy.

3 STL Export from CEREC SW

The digital models can be output in the widely used STL format. This gives you maximum flexibility in further processing. The STL files can be exported to any receiver by any method of data transfer. No internet connection is required.

4 Inbox for secure data exchange with any lab

Good news for your lab. Previously, only inLab users were able to receive cases via the secure Connect Case Center. Now all laboratories can access the largest installed base of intraoral scanners and enjoy validated and open file formats.

5 Panthera Dental Sleep Appliances

Use Primescan also to expand your range of applications in the field of sleep appliances. Send the scan data to Panthera Dental to order high quality customized sleep devices.

CEREC Product workflow

1 Scan



CEREC Primescan the intraoral scanner for highest demands:

- Latest, future-proof technology
- Easy handling even for full arch scans
- Powder-free and photorealistic color visualization
- Extremely fast
- Very precise und accurate
- Comprehensive hygiene concept
- Intuitive handling

Powder-free

Scans in color

Heating time

Weight

CEREC Primescan and CEREC Omnicam compared



CEREC Omnicam -

a solid choice for modern digital dentistry:

- One of the most popular scanners for years
- Proven technology
- Small scanner tip
- Powder-free and in color

2 Design



The Acquisition Center - a single base for two scanners

- State-of-the-art technology for two: CEREC Primescan and CEREC Omnicam
- Modern design of hardware and software
- Medical device approved for use next to patients
- Mobile workplace

3 Grinding/milling





CEREC Primemill

- 7" Touch Interface
- Super Fast mode for Zirconia crowns
- Block scanner and RFID reader for an easier and faster workflow
- Broad range of indications up to 70 mm block size
- Smoother Zirconia restoration surfaces
- surgical guides* and "extra fine" grinding

4 Sintering/Finishing

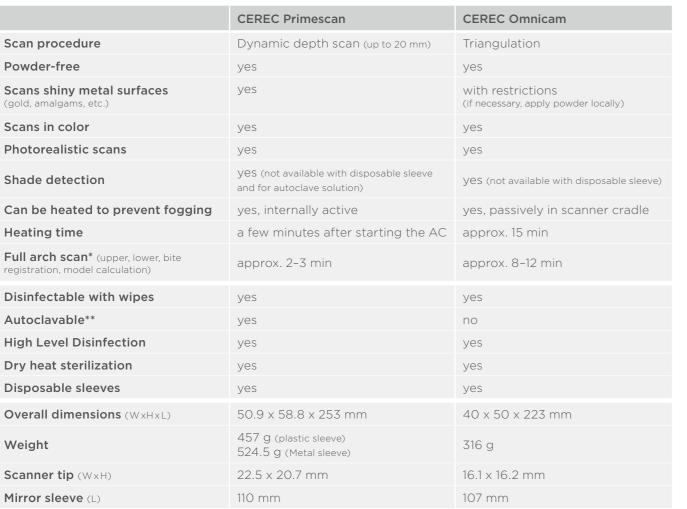


CEREC SpeedFire*

- temperatures necessary
- restoration
- dongle

* Depending on experience and routine with the system.

** Only applicable for autoclave sleeve.



* The numbers apply to the processing times of CEREC Zirconia and depend on the sintered volume and color.



CEREC MC XL Premium Package

- 85 mm block size
 - Precise and fast
- CEREC Guide 3 surgical guides
 - Optional "extra fine" grinding
- Production of CEREC Guide

- Ergonomic working thanks to swiveling screen
- Easy to clean, smooth surfaces

• Extra-long battery charge of over 60 minutes

• Broad range of indications up to

• Production of CEREC Guide 2 and



CEREC MC X

- Broad range of indications up to 55 mm block size with small 6 mm holder (from software 5.1.3), including bridges and abutments
- Precise and fast
- Production of CEREC Guide 2 and CEREC Guide 3 surgical guides

• Fast sintering of full-contour zirconium oxide: The much shorter processes allow for restorations in a single session

• Speed + Pre-Dry: Wet restorations can be processed in a single procedure • Maximum sinter temperature: 1600 °C

• Maximum heat-up speed 300 °C/min: No preheating or holding

• Shorter waiting times due to active cooling of furnace, chamber and

• Interfaces: 2x USB 2.0, 1x LAN (RJ45), WLAN (optional via WLAN-USB

Your production options with CEREC

Performance specifications	CEREC Primemill	CEREC MC XL Premium Package	CEREC MC X
High speed double spindle 4-axis technology	4 Motors	4 Motors	2 Motors
Wet & dry	•	•	•
Milling & grinding	•	•	•
Wide range of materials	*	•	•
Block sizes	15.5 x 19 x 70 mm	15.5 x 19 x 85 mm	15.5 x 19 x 55 mm**
Single-tooth restorations	•	•	•
Zirconia bridge	•	•	•
Temporary bridges			•
Lithium disilicate bridge	***		•
Abutments			•
Surgical guides	■*		•
Extra fine grinding	■*		-
Extra fine milling with 0.5 mm tool	•	-	-
Smart touch interface	•	-	-
RFID reader	•	-	-
Block scanner	•	-	-
Block pre touch	•	-	-
Super Fast Zirconia milling	•	-	-
LED light strip	•	-	-

* available by Q1 2021 ** 55 mm block size with small 6mm holder (from software 5.1.3) available

CEREC certified material partners



*** available by Q2 2021

Quotes about being Prime

» As a dentist, my expectation of myself is to deliver perfect results for every one of my patients. In this regard, digital technologies can be enormously helpful. This is particularly true for Primescan because the scan now delivers a precision that one can scarcely imagine being improved. And this also applies to a full jaw scan, which can be prepared exceptionally quickly. «

» In most cases, the initial proposal of the CEREC software is so good that I can move straight to production without any further modifications. «

» There are three aspects that are most important to me in terms of quality: highest accuracy and precision in occlusal fit and an esthetic result that can hardly be distinguished from the natural tooth. I achieve all of this with CEREC Primemill. I see improved results along the margins and a smoother surface. On top it comes along with a surprising speed. «



Dr. Carlos Repullo

BDS, DipImpDent RCS (GB), Spain



Dr. Peter Schneider Dentist, Germany



Dr. Josef Kunkela DMD, PhD, Czech Republic

Procedural Solutions

Preventive Restorative Orthodontics Endodontics Implants Prosthetics

Enabling Technologies

CAD/CAM Imaging Treatment Centers Instruments



Dentsply Sirona

Sirona Dental Systems GmbH Fabrikstrasse 31, 64625 Bensheim, Germany dentsplysirona.com

THE DENTAL SOLUTIONS COMPANY™