PRESERVING Dental Solution **DENTIN IN ITS** NATURAL HABITAT?





SAFEGUARD THE ROOT CANAL'S NATURAL ANATOMY WITH TRUNATOMY

When performing root canals, without preservation, much can be lost. Dentsply Sirona TruNatomy® treatment solution helps safeguard the natural anatomy of the root canal system. Specially designed to maintain structural dentin and tooth integrity, TruNatomy® ensures sufficient room for cleaning and disinfecting using the dedicated irrigation needle and the SmartLite Pro EndoActivator™ – bringing next-level care to patients.

Unlock next-level care across the entire workflow.



SHAPING

Why should you remove more when you can preserve? A unique combination of features enables efficient root canal treatment while removing dentin only where needed.¹



CLEANING

The irrigation needle as well as the EndoActivator* are designed to provide enhanced cleaning.



OBTURATION

Gain confidence in your obturation with a sealer that creates an ideal environment for healing and Conform Fit® Gutta-Percha Points, designed to match the precise shapes created by the files.



RESTORATION

Facing every step with confidence with Dentsply Sirona restorative materials.



Use this QR code to access scientific data

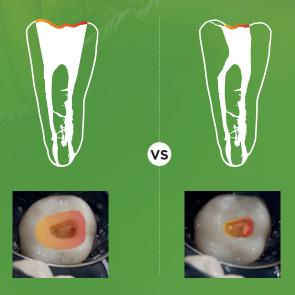


SHAPING

CHALLENGE:

PRESERVING STRUCTURAL STRENGTH.

Why dentin preservation? Research has shown that instrumentation can compromise the strength of the tooth — but strength is restored when more dentin is saved.² Part of saving more teeth is saving more tooth.

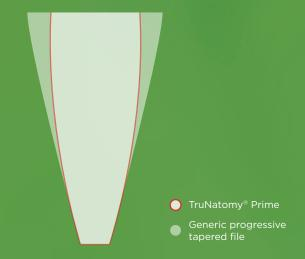



No need for conventional straight line access

- TruNatomy® Orifice Modifier shapes the orifice to create the entry point without straight line access.³
- TruNatomy® preserves dentin in the peri-cervical area while ensuring sufficient apical debriedment.³

Efficiency with less dentin removal

- A combination of dedicated heat-treated NITI with a 0.8 mm wire to better respect the root canal.⁴
- Patented off-centered cross section shaping files with regressive taper for superior efficiency.⁵





All files operate at 500 rpm & 1.5 Ncm

2. Sedgley CM, Messer HH. Are endodontically treated teeth more brittle? J Endod. 1992 Jul;18(7):332-5

3. Internal data on file. For more information, contact Consumables-Data-Requests@dentsplysirona.com

. Versus up to 1.2 mm for most generic variable tapered files

5. Versus progressive taper design



CLEANING

CHALLENGE:

EFFICIENT DISINFECTION TO THE APEX.



IRRIGATION NEEDLE



Flexible

- The irrigation needle features a flexible body for apical access with no resistance or damage to dentinal walls.³
- Soft polypropylene material delivers irrigation solutions close to the apex.³



Effective

 Back-to-back two-sided vent design maintains balance irrigation throughout canal. Aimed directly at the dentinal wall.³


ENDOACTIVATOR®

More opened dentinal tubules


Passive soaks aren't enough.
 Activating irrigants can help produce a surface with more opened dentinal tubules, allowing for better obturation of lateral and accessory canals.⁶

SmartLite Pro EndoActivator™

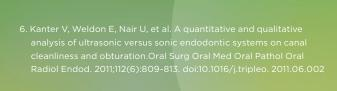
 Following the protocol provides more than 150 times higher bacteria reduction vs. 1 minute bleach soak.³

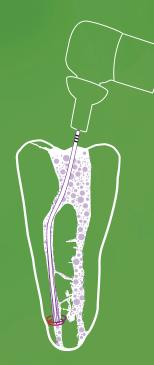


Unactivated dentin surface



After irrigant activation





OBTURATION

CHALLENGE:

OPTIMAL PERFORMANCE IN SMALLER SHAPES.

AH PLUS® BIOCERAMIC SEALER

Self healing

- Bioactive seal creates ideal environment to produce HA and promote healing.³
- Provides a high pH for antimicrobial effect that promotes an osteogenic response.⁷

Gap-free bonding

 Sealer produces a wide range of hydroxyapatite crystals within dentinal tubules for gap-free bond between canal wall and gutta-percha.³



Hydroxyapatite

Triple Lock™ your obturation



CONFORM FIT® GUTTA-PERCHA POINT



Precise

- Variable tapered to match the shapes created by TruNatomy® files.
- Precise fit for the right tug back.
- 40% more accurate than traditional hand-rolled gutta percha.⁸



Safe

No natural rubber latex offers safety for patients with latex allergies.

^{7.} Holt DM et al. "The anti-microbial effect against enterococcus faecalis and the compressive strength of two types of mineral trioxide aggregate mixed with sterile water or 2% chlorhexidine liquid." J Endod. 2007 Jul;33(7):844-7

^{8.} Peters, O. A., K. Schonenberger, and A. Laib. "Effects of Four Ni-Ti Preparation Techniques on Root Canal Geometry Assessed by Micro Computed
Tomography." International Endodontic Journal Int Endod J 34.3 (2001): 221-30

TruNatomy®

Product References

TruNatomy® Orifice Modifier (20.08)

3 x 16 mm **TRNOM16**

TruNatomy® Glider (17.02v)

H=4	3 x 21 mm	TRNGLIDE21
	3 x 25 mm	TRNGLIDE25
	3 x 31 mm	TRNGLIDE31

TruNatomy® Shaping File - Small (20.04v)

	3 x 21 mm	TRNSMALL21
	3 x 25 mm	TRNSMALL25
	3 x 31 mm	TRNSMALL31

TruNatomy® Shaping File - Prime (26 04v)

N The state of the	3 x 21 mm	TRNPRIME21
	3 x 25 mm	TRNPRIME25
	3 x 31 mm	TRNPRIME31

TruNatomy® Shaping File - Medium (36.03v)

H	3 x 21 mm	TRNMEDIUM21
	3 x 25 mm	TRNMEDIUM25
	3 x 31 mm	TRNMEDIUM31

TruNatomy® Shaping File - Large (46.02v)

N T	3 x 21 mm	TRNLARGE21
	3 x 25 mm	TRNLARGE25
	3 x 31 mm	TRNLARGE31

TruNatomy® Sequence

H===	3 x 21 mm	TRNSQC21
NEST .	3 x 25 mm	TRNSQC25
H The state of the	3 x 31 mm	TRNSQC31

TruNatomv® Assortment

-	5 x 21 mm	TRNAST21
H= -	5 x 25 mm	TRNAST25
H	5 x 31 mm	TRNAST31
Maria Caracteria Carac	6 x 21 mm	TRNAST621 (with Large size)
	6 x 25 mm	TRNAST625 (with Large size)
	6 x 31 mm	TRNAST631 (with Large size)

Irrigation Needle



TruNatomy® Conform Fit® Gutta-Percha Obturation Point

•	x60	T 00 TNGP F00 SML Small
0	x60	T 00 TNGP F00 PRM Prime
•	x60	T 00 TNGP F00 MED Medium
	x60	T 00 TNGP F00 LRG Large
	x60	T 00 TNGP F00 AST Assortment
	x60	T 00 TNGP F00 AS4 Assortment (4 sizes)

TruNatomy® Treatment Solution Ki



T 00 TNMY TS0 KIT

4	TruNatomy* Sequence 3-Files 25 mm
2	TruNatomy* Orifice Modifier 3- Files 16 mm
2	TruNatomy* Glider 3- Files 25 mm
2	TruNatomy* Small 3- Files 25 mm
2	TruNatomy* Prime 3- Files 25 mm
2	TruNatomy* Medium 3- Files 25 mm
1	TruNatomy* Absorbent Points Assortment
1	TruNatomy* Conform Fit* Assortment
2	Irrigation Needle (5 units)

AH Plus® Bioceramic Sealer



Starter Kit AHPBIOSEAL
Syringe Refill AHPBIOREFILL
Cannula Refill AHPBIOCANNULA

SmartLite® Pro EndoActivato



644431 Complete kit
644432 Refill kit
644434 100 Barrier Sleeves
644435 25 Tips Small (15/02) 22 mm
644437 25 Tips Medium Long (25/04) 28 mm
644438 Attachment

TruNatomy® Absorbent Points



 x180
 B ST TNPP 000 SML Small

 x180
 B ST TNPP 000 PRM Prime

 x180
 B ST TNPP 000 MED Medium

 x180
 T ST TNPP 000 LRG Large

 x180
 T ST TNPP 000 LRG Assortment

Dentsply Tusla Dental Specialties, 608 Rolling Hills Drive, Johnson City, TN 37604, USA
Dentsply Tusla Dental Specialties, 608 Rolling Hills Drive, Johnson City, TN 37604, USA
Produits Dentaires SA, Rue des Bosquets 18, CH-1800, Vevey
Dentsply Tusla Dental Specialties, 608 Rolling Hills Drive, Johnson City, TN 37604, USA
Dentsply Sirona, 1301 Smile Way York, PA 17404 USA

